2/2/2024

Worklist: 6669

LAB CASE ITEM ITEM TYPE DESCRIPTION

By Britany Wylie at 2:41 pm, Feb 02, 2024

C2023-2857 1 BCK

AM 28 Blood Multi-Drug Quant Panel 2 by LC-QQQ





### AM# 28 Panel 2: Multi-Drug Quantitation by LC-MS/MS

Extraction Date 02/01/24 Analyst: Anne Nord

Plate lot#: 230710 Plate re-test: 01/10/2024

Blank Blood Lot: 23J52629 Urine Blank lot Blood only run

**Column**: Agilent 120 EC-C18 (2.1x 100-2.7um) **LCMS-QQQ ID**: 69679

### **Pre-Analytic:**

- ☐ Check levels of mobile phases and needle wash refill as needed. Ensure waste is not full.

### **Analytic:**

- Urine hydrolysis pipette 250 ul urine in blank well, add 40 ul BG Turbo, add 100 ul 500 mm sodium phosphate buffer, mix for at least 5 minutes at ambient temperature. Pipette 250μL blood (calibrated pipette) or 250μL hydrolyzed urine in wells of analytical (standards) plate. Pipette ID: P31168J
- ☑ 3. Pipette 250μL 0.5M ammonium hydroxide in wells of analytical plate.
- ☑ 4. Place on shaking incubator at ambient temp., 900rpm for 15 minutes.
- △ 6. Apply positive pressure for approx. 10-15 seconds (or until no liquid remains on top of sorbent).
   (Load at 85-100 PSI- Selector to the right) Manifold ID: 66792
- $\boxtimes$  7. Wait 5 minutes.
- ⊠ 8. Add 900uL ethyl acetate.
- $\boxtimes$  9. Wait 5 minutes.
- □ 10. Apply positive pressure for approx. 15 seconds. (10-15 PSI- Selector to the left).
- ≥ 11. Add 900uL ethyl acetate.
- $\boxtimes$  12. Wait 5 minutes.
- ☑ 13. Apply positive pressure for approx. 15 seconds. (10-15 PSI- Selector to the left).
- ☑ 14. Remove plate containing eluate. Add 50 ul 1% HCl in MeOH,
- □ 16. Reconstitute in 100μL 20% MeOH and heat seal plate with foil.

### **Post-Analytic**

- $\boxtimes$  1. Create batch and process data.
- $\boxtimes$  3. Integration linear and R<sup>2</sup> values  $\ge$ 0.98 for each analyte.
- ☑ 5. Did all QCs pass for each analyte? Yes, see comments Add Control data to QC tracking spreadsheet.
- ⊠ 6. Central File Packet to include: LIMS Worklist, Method Checklist, Calibration and Control Reports.

COMMENTS: External control run for retest.

Compounds evaluated methocarbamol and phenytoin.

Pressure maxed out on instrument while runing Cal 5, the column was disconnected and the lines proceeding the column were flushed, the run was then restarted at Cal 5.



### Mixing plate column 4 and 5, SLE and injection column 4 moved to 1 and column 5 moved to 2.

	1	2	3	4	5	6	7	8	9	10	11	12
А				IS + Cal. 1	IS + QC_1							
В				IS + Cal. 2	IS + QC_2							
С				IS + Cal. 3	IS + QC 3							
D				IS + Cal. 4	IS + QC_4							
E				IS + Cal. 5	negative blood							
F				IS + Cal. 6	C2023- 2857-1							
G				IS + Cal. 7	external control blood							
Н				IS + Cal. 8								

blank in front

plate position 2

c2023-\_\_\_-





### **Idaho State Police Forensic Services**

### **AM #28 P2 Confirmation Multidrug Control Prep Sheet**

Component	Source	Source Lot Number	Expiration Date
Phenytoin 1mg/ml	Cerilliant	FN04121905	06/30/24

### **Blood External Control Solution**

2.5 ul of standard solution to 4997 ul of Blood. Approximately 500 ng/ml of Phenytoin

approximately 500 kg/mi of 1 henyioin									
Negative blood source and lot number	Date prepared	Expiration	Lot number	Prepared by	Out of use				
Lampire 23J52629	02/01/24	06/30/24	B2124	Anne Nord					



Batch results D:\MassHunter\Data\2024\am 27-28\020124\QuantResults\am 28 p2 for review.batch.bin 2/2/2024 12:19:31 PM

Instrument 69679
Type QC
Aca Method mdgs

**Acq. Method** mdqp2 2023.m **Sample Position** P2-A2

**Injection Volume** 5

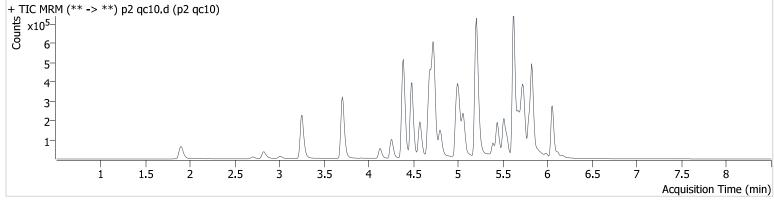
**Acq. Date-Time** 2/2/2024 9:09:01 AM

Sample Info.

Data Filep2 qc10.dSamplep2 qc10OperatorAnne NordCommentOnly drugs and of only drugs and only dr

Only drugs and concentrations listed on the laboratory report itself are appropriate to be used for interpretation purposes. Any drugs or values in the notes but not included on the report are used by laboratory personnel to make determinations/reach conclusions within the confines of

the methods.



Name	RT	Resp.	S/N	Ratio	S/N	ISTD Resp.	Final Conc.
methocarbamol	4.482	8451	286.5	70.15	421.8	312073	10.121 ng/ml
Phenytoin	5.509	1541	1112.0	84.70	22.2	7721	10.423 ng/ml



D:\MassHunter\Data\2024\am 27-28\020124\QuantResults\am 28 p2 for review.batch.bin **Batch results** Calibration Last Update 2/2/2024 12:19:31 PM

Instrument 69679 QC **Type** 

Acq. Method mdqp2 2023.m **Sample Position** P2-B2

**Injection Volume** Acq. Date-Time 2/2/2024 10:06:36 AM

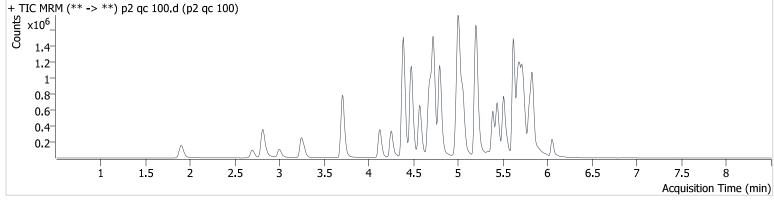
5

Sample Info.

**Data File** p2 qc 100.d **Sample** p2 qc 100 Operator Anne Nord Comment

Only drugs and concentrations listed on the laboratory report itself are appropriate to be used for interpretation purposes. Any drugs or values in the notes but not included on the report are used by laboratory personnel to make determinations/reach conclusions within the confines of

the methods.



Name	RT	Resp.	S/N	Ratio	S/N	ISTD Resp.	Final Co	nc.
methocarbamol	4.475	67153	2017.4	69.10	$\infty$	267192	90.653 ng,	/ml
Phenytoin	5.502	14258	3167.5	79.86	285.5	7173	98.392 ng	/ml



Batch results D:\MassHunter\Data\2024\am 27-28\020124\QuantResults\am 28 p2 for review.batch.bin 2/2/2024 12:19:31 PM

**Instrument** 69679 **Type** QC

**Acq. Method** mdqp2 2023.m **Sample Position** P2-B2

**Injection Volume** 5

**Acq. Date-Time** 2/2/2024 11:10:47 AM

Sample Info.

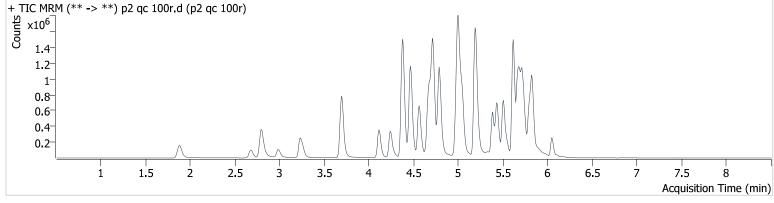
Data Filep2 qc 100r.dSamplep2 qc 100rOperatorAnne NordCommentOnly drugs and con

Anne Nord

Only drugs and concentrations listed on the laboratory report itself are appropriate to be used for interpretation purposes. Any drugs or values in the notes but not included on the report

are used by laboratory personnel to make determinations/reach conclusions within the confines of

the methods.



Name	RT	Resp.	S/N	Ratio	S/N	ISTD Resp.	Final Conc.
methocarbamol	4.462	65445	4236.3	70.66	2341.8	259595	90.931 ng/ml
Phenytoin	5.502	12851	4269.4	82 <b>.</b> 84	172.3	6823	93.270 ng/ml



Batch results D:\MassHunter\Data\2024\am 27-28\020124\QuantResults\am 28 p2 for review.batch.bin 2/2/2024 12:19:31 PM

Instrument69679TypeQCAcq. Methodmdqp2

Acq. Methodmdqp2 2023.mSample PositionP2-C2Injection Volume5

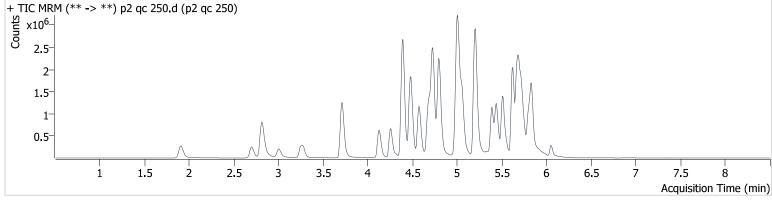
**Acq. Date-Time** 2/2/2024 9:18:13 AM

Sample Info.

Data Filep2 qc 250.dSamplep2 qc 250OperatorAnne NordCommentOnly drugs and co

Only drugs and concentrations listed on the laboratory report itself are appropriate to be used for interpretation purposes. Any drugs or values in the notes but not included on the report are used by laboratory personnel to make determinations/reach conclusions within the confines of

the methods.



Name	RT	Resp.	S/N	Ratio	S/N	ISTD Resp.	Final	Conc.
methocarbamol	4.482	115009	6724.1	70.21	$\infty$	178822	231.363	ng/ml
Phenytoin	5.509	33944	16746.2	75.90	1056.7	7234	231.445	ng/ml



Batch results D:\MassHunter\Data\2024\am 27-28\020124\QuantResults\am 28 p2 for review.batch.bin 2/2/2024 12:19:31 PM

Instrument 69679 Type QC

**Acq. Method** mdqp2 2023.m **Sample Position** P2-D2

**Injection Volume** 5

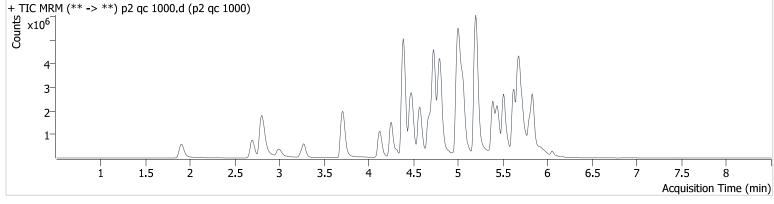
**Acq. Date-Time** 2/2/2024 9:27:25 AM

Sample Info.

Data File Sample Operator Comment p2 qc 1000.d p2 qc 1000 Anne Nord

Only drugs and concentrations listed on the laboratory report itself are appropriate to be used for interpretation purposes. Any drugs or values in the notes but not included on the report are used by laboratory personnel to make determinations/reach conclusions within the confines of

the methods.



Name	RT	Resp.	S/N	Ratio	S/N	ISTD Resp.	Final	Conc.
methocarbamol	4.489	177671	8854.3	73.22	∞	70906	900.249	ng/ml
Phenytoin	5.502	123082	732.8	77 <b>.</b> 54	829.5	5569	1087.877	ng/ml



D:\MassHunter\Data\2024\am 27-28\020124\QuantResults\am 28 p2 for review.batch.bin **Batch results** Calibration Last Update 2/2/2024 12:19:31 PM

Instrument **Type** Acq. Method **Sample Position** 

Sample mdqp2 2023.m P2-E2

69679

**Injection Volume** 5

Acq. Date-Time 2/2/2024 9:48:00 AM

Sample Info.

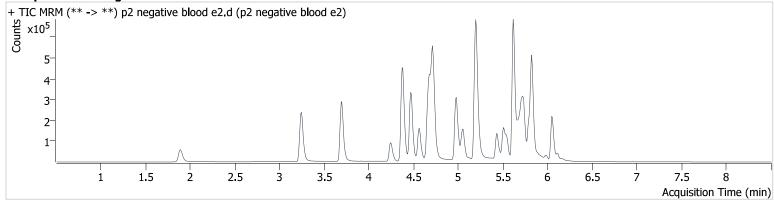
**Data File** Sample Operator Comment

p2 negative blood e2.d p2 negative blood e2

Anne Nord

Only drugs and concentrations listed on the laboratory report itself are appropriate to be used for interpretation purposes. Any drugs or values in the notes but not included on the report are used by laboratory personnel to make determinations/reach conclusions within the confines of

the methods.





Batch results D:\MassHunter\Data\2024\am 27-28\020124\QuantResults\am 28 p2 for review.batch.bin Calibration Last Update 2/2/2024 12:19:31 PM

Instrument **Type** Acq. Method 69679 Sample mdqp2 2023.m

**Sample Position** P2-G2 **Injection Volume** 5

Acq. Date-Time

2/2/2024 11:01:25 AM

Sample Info.

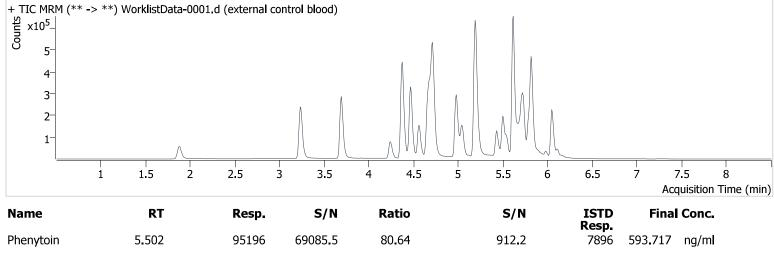
**Data File** Sample Operator Comment

WorklistData-0001.d external control blood

Anne Nord

Only drugs and concentrations listed on the laboratory report itself are appropriate to be used for interpretation purposes. Any drugs or values in the notes but not included on the report are used by laboratory personnel to make determinations/reach conclusions within the confines of

the methods.



### Compound Calibration Report



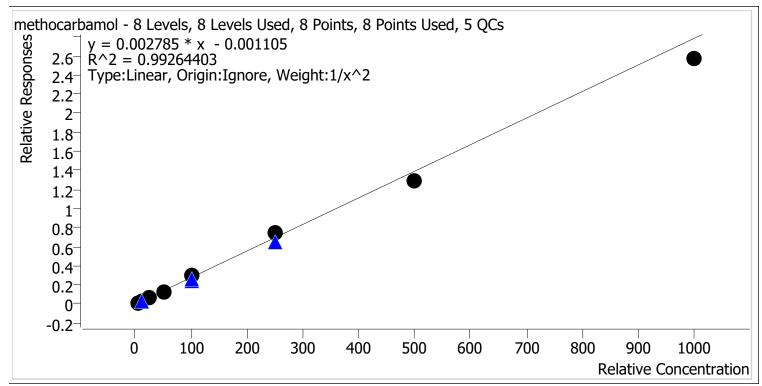
Batch results D:\MassHunter\Data\2024\am 27-28\020124\QuantResults\am 28 p2 for review.batch.bin

**Last Cal. Update** 2/2/2024 12:19 PM

Analyst Name ISP\datastor

Analyte methocarbamol

Analyte methocarbamol Internal Standard Midazolam-D4



Sample	Level	Enabled	Expected Concentration	Final Concentration	Accuracy
p2 cal 1 mdq	1	V	5.0	4.8	95.3
p2 cal 2 mdq	2	~	10.0	11.0	109.9
p2 cal 3 mdq	3	~	25.0	24.6	98.4
p2 cal 4 mdq	4	V	50.0	47.8	95.5
p2 cal 5 mdq	5	~	100.0	109.5	109.5
p2 cal 6 mdq	6	~	250.0	266.2	106.5
p2 cal 7 mdq	7	V	500.0	462.6	92.5
p2 cal 8 mdq	8	~	1000.0	923.1	92.3

### Compound Calibration Report

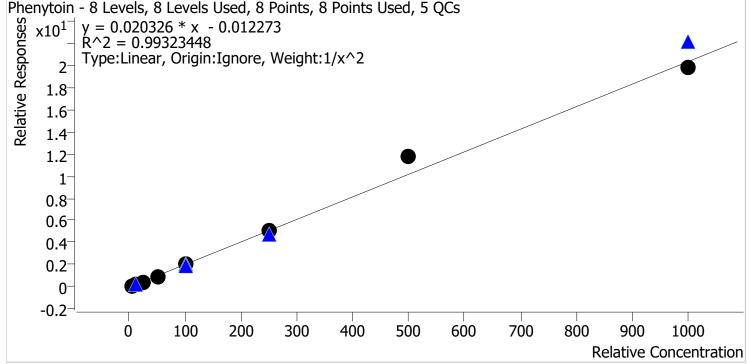


D:\MassHunter\Data\2024\am 27-28\020124\QuantResults\am 28 p2 for review.batch.bin **Batch results** 

Last Cal. Update 2/2/2024 12:19 PM

**Analyst Name** ISP\datastor

**Analyte** Phenytoin **Internal Standard** Phenytoin-D10 Phenytoin - 8 Levels, 8 Levels Used, 8 Points, 8 Points Used, 5 QCs y = 0.020326 \* x - 0.012273x10<sup>1</sup>



Sample	Level	Enabled	Expected Concentration	Final Concentration	Accuracy
p2 cal 1 mdq	1	V	5.0	5.2	103.5
p2 cal 2 mdq	2	V	10.0	9.7	97.2
p2 cal 3 mdq	3	V	25.0	22.9	91.6
p2 cal 4 mdq	4	V	50.0	47.2	94.4
p2 cal 5 mdq	5	V	100.0	99.7	99.7
p2 cal 6 mdq	6	V	250.0	252.3	100.9
p2 cal 7 mdq	7	V	500.0	575.8	115.2
p2 cal 8 mdq	8	V	1000.0	975.3	97.5



Batch results D:\MassHunter\Data\2024\am 27-28\020124\QuantResults\am 28 p2 for review.batch.bin 2/2/2024 12:19:31 PM

Instrument69679TypeCalAcq. Methodmdqp2

**Acq. Method** mdqp2 2023.m **Sample Position** P2-A1

**Injection Volume** 5

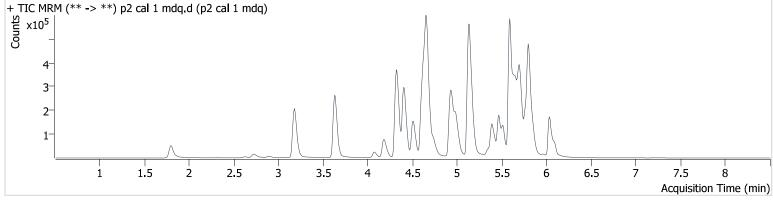
**Acq. Date-Time** 2/1/2024 6:21:00 PM

Sample Info.

Data File Sample Operator Comment p2 cal 1 mdq.d p2 cal 1 mdq Anne Nord

Only drugs and concentrations listed on the laboratory report itself are appropriate to be used for interpretation purposes. Any drugs or values in the notes but not included on the report are used by laboratory personnel to make determinations/reach conclusions within the confines of

the methods.



Name	RT	Resp.	S/N	Ratio	S/N	ISTD Resp.	Final Conc.
methocarbamol	4.408	4227	153.9	70.01	54.3	347520	4.765 ng/ml
Phenytoin	5 <b>.</b> 460	7 <del>4</del> 2	470.1	88.59	24.2	7980	5.175 ng/ml



Batch results D:\MassHunter\Data\2024\am 27-28\020124\QuantResults\am 28 p2 for review.batch.bin 2/2/2024 12:19:31 PM

Instrument 69679
Type Cal
Aca Method mdgp2

**Acq. Method** mdqp2 2023.m **Sample Position** P2-B1

**Injection Volume** 5

**Acq. Date-Time** 2/1/2024 6:30:14 PM

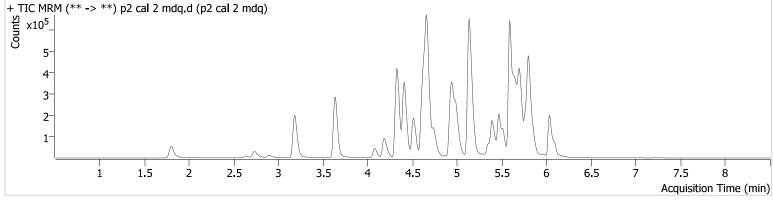
Sample Info.

Data File Sample Operator Comment

p2 cal 2 mdq.d p2 cal 2 mdq Anne Nord

Only drugs and concentrations listed on the laboratory report itself are appropriate to be used for interpretation purposes. Any drugs or values in the notes but not included on the report are used by laboratory personnel to make determinations/reach conclusions within the confines of

the methods.



Name	RT	Resp.	S/N	Ratio	S/N	ISTD Resp.	Final	Conc.
methocarbamol	4.408	9761	409.1	68.84	352.0	330778	10.994	ng/ml
Phenytoin	5 <b>.</b> 467	1447	2920.8	73.63	12.4	7809	9.718	ng/ml



Batch results D:\MassHunter\Data\2024\am 27-28\020124\QuantResults\am 28 p2 for review.batch.bin 2/2/2024 12:19:31 PM

Instrument69679TypeCalAcq. Methodmdqp2

**Acq. Method** mdqp2 2023.m **Sample Position** P2-C1

**Injection Volume** 5

**Acq. Date-Time** 2/1/2024 6:39:28 PM

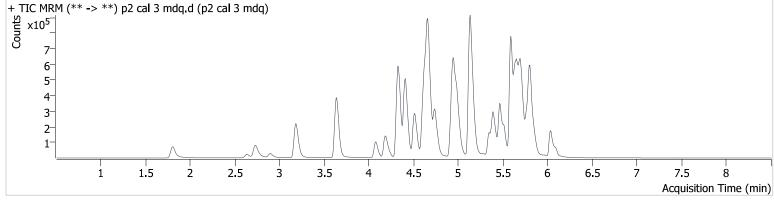
Sample Info.

Data File Sample Operator Comment

p2 cal 3 mdq.d p2 cal 3 mdq Anne Nord

Only drugs and concentrations listed on the laboratory report itself are appropriate to be used for interpretation purposes. Any drugs or values in the notes but not included on the report are used by laboratory personnel to make determinations/reach conclusions within the confines of

the methods.



Name	RT	Resp.	S/N	Ratio	S/N	ISTD Resp.	Final Conc.
methocarbamol	4.408	22863	521.3	70.08	1067.8	339163	24.605 ng/ml
Phenytoin	5.467	3655	1731.1	87.82	31.8	8067	22 <b>.</b> 895 ng/ml



Batch results D:\MassHunter\Data\2024\am 27-28\020124\QuantResults\am 28 p2 for review.batch.bin 2/2/2024 12:19:31 PM

Instrument 69679
Type Cal

**Acq. Method** mdqp2 2023.m **Sample Position** P2-D1

**Injection Volume** 5

**Acq. Date-Time** 2/1/2024 6:48:41 PM

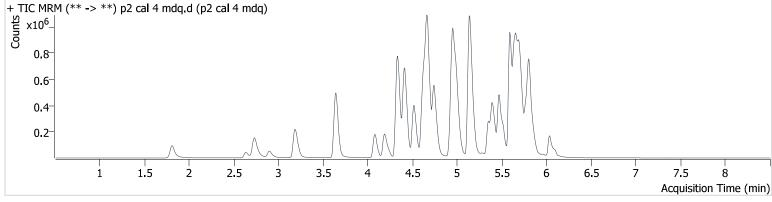
Sample Info.

Data File Sample Operator Comment

p2 cal 4 mdq.d p2 cal 4 mdq Anne Nord

Only drugs and concentrations listed on the laboratory report itself are appropriate to be used for interpretation purposes. Any drugs or values in the notes but not included on the report are used by laboratory personnel to make determinations/reach conclusions within the confines of

the methods.



Name	RT	Resp.	S/N	Ratio	S/N	ISTD Resp.	Final Conc.
methocarbamol	4.414	40503	779.0	70.72	488.4	307060	47.767 ng/ml
Phenytoin	5 <b>.</b> 467	7233	3312.9	82.26	95.3	7633	47.219 ng/ml



Batch results D:\MassHunter\Data\2024\am 27-28\020124\QuantResults\am 28 p2 for review.batch.bin 2/2/2024 12:19:31 PM

**Instrument** 69679 **Type** Cal

**Acq. Method** mdqp2 2023.m **Sample Position** P2-E1

**Injection Volume** 5

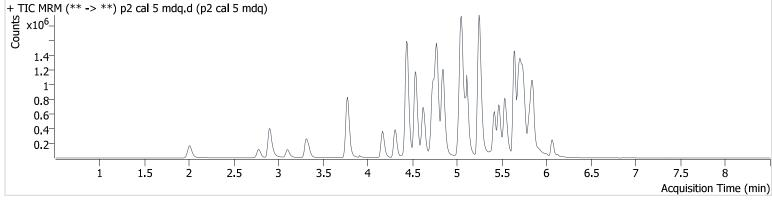
**Acq. Date-Time** 2/2/2024 8:22:49 AM

Sample Info.

Data File Sample Operator Comment p2 cal 5 mdq.d p2 cal 5 mdq Anne Nord

Only drugs and concentrations listed on the laboratory report itself are appropriate to be used for interpretation purposes. Any drugs or values in the notes but not included on the report are used by laboratory personnel to make determinations/reach conclusions within the confines of

the methods.



Name	RT	Resp.	S/N	Ratio	S/N	ISTD Resp.	Final	Conc.
methocarbamol	4.537	66306	4570.9	81.52	703.5	218219	109.515	ng/ml
Phenytoin	5.536	14973	6343.5	80.20	181.0	7436	99.671	ng/ml



Batch results D:\MassHunter\Data\2024\am 27-28\020124\QuantResults\am 28 p2 for review.batch.bin 2/2/2024 12:19:31 PM

Instrument 69679
Type Cal

**Acq. Method** mdqp2 2023.m **Sample Position** P2-F1

**Injection Volume** 5

**Acq. Date-Time** 2/2/2024 8:32:11 AM

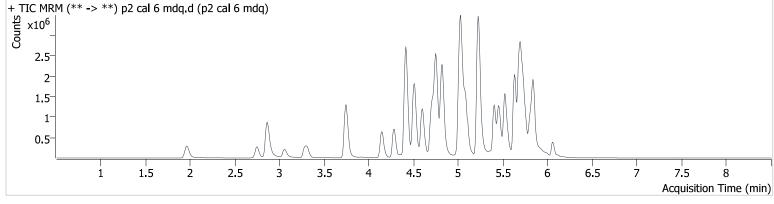
Sample Info.

Data File p2 Sample p2 Operator An Comment

p2 cal 6 mdq.d p2 cal 6 mdq Anne Nord

Only drugs and concentrations listed on the laboratory report itself are appropriate to be used for interpretation purposes. Any drugs or values in the notes but not included on the report are used by laboratory personnel to make determinations/reach conclusions within the confines of

the methods.



Name	RT	Resp.	S/N	Ratio	S/N	ISTD Resp.	Final Conc	<b>:</b> -
methocarbamol	4.510	106960	1356.1	75.92	$\infty$	144533	266.158 ng/m	ıl
Phenytoin	5.523	34733	4203.1	79.04	784.0	6789	252.318 ng/m	ıl



Batch results D:\MassHunter\Data\2024\am 27-28\020124\QuantResults\am 28 p2 for review.batch.bin 2/2/2024 12:19:31 PM

Instrument69679TypeCalAcq. Methodmdqp2

**Acq. Method** mdqp2 2023.m **Sample Position** P2-G1

**Injection Volume** 5

**Acq. Date-Time** 2/2/2024 8:41:24 AM

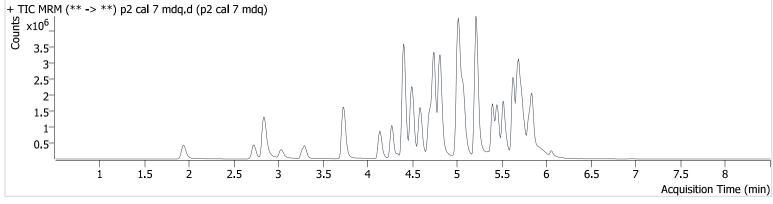
Sample Info.

Data File Sample Operator Comment

p2 cal 7 mdq.d p2 cal 7 mdq Anne Nord

Only drugs and concentrations listed on the laboratory report itself are appropriate to be used for interpretation purposes. Any drugs or values in the notes but not included on the report are used by laboratory personnel to make determinations/reach conclusions within the confines of

the methods.



Name	RT	Resp.	S/N	Ratio	S/N	ISTD Resp.	Final Conc.	
methocarbamol	4.503	134742	$\infty$	76.36	471.8	104696	462.578	ng/ml
Phenytoin	5.516	73860	47943.2	77.37	791.8	6317	575.830	ng/ml



Batch results D:\MassHunter\Data\2024\am 27-28\020124\QuantResults\am 28 p2 for review.batch.bin 2/2/2024 12:19:31 PM

Instrument69679TypeCalAcq. Methodmdqp2

**Acq. Method** mdqp2 2023.m **Sample Position** P2-H1

**Injection Volume** 5

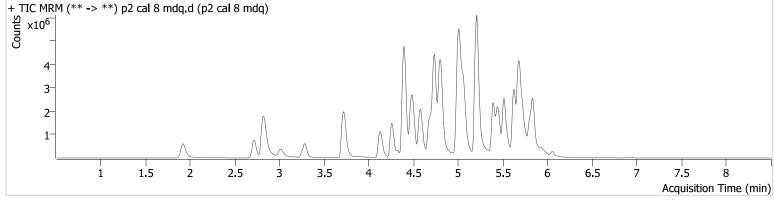
**Acq. Date-Time** 2/2/2024 8:50:36 AM

Sample Info.

Data File Sample Operator Comment

p2 cal 8 mdq.d p2 cal 8 mdq Anne Nord

Only drugs and concentrations listed on the laboratory report itself are appropriate to be used for interpretation purposes. Any drugs or values in the notes but not included on the report are used by laboratory personnel to make determinations/reach conclusions within the confines of the methods.



Name	RT	Resp.	S/N	Ratio	S/N	ISTD Resp.	Final	Conc.
methocarbamol	4.496	167728	8200.3	72.50	∞	65279	923.120	ng/ml
Phenytoin	5.509	135434	42774.7	80.33	1101.2	6836	975.291	ng/ml